




A story for younger children about having an anaesthetic



Information Creator



Hi, I'm Rees

Last week I had an anaesthetic at the hospital.

An anaesthetic is when a doctor gives you medicine so that you don't feel, hear or see anything during a test or operation. It's a bit like a really deep sleep.

The doctor gives you the anaesthetic for as long as you need it and when they stop the anaesthetic you wake up.

Shall I tell you what it was like for me?

Getting ready

It's best if you take a few things with you to the hospital. I packed some pyjamas, my toothbrush, a book and my favourite toy.



You must not have any food in your tummy when you have an anaesthetic, so I couldn't have anything to eat. I had a drink of water so that I wouldn't feel too thirsty.



Meeting the nurse

At the hospital, a **nurse** weighed me on the scales so the doctors would know how much medicine to give me later.

The nurse checked my temperature and gave me a name band for my wrist to tell everyone I was **Rees Bear**.



Different kinds of anaesthetic

I met my **anaesthetist**. That's the doctor who looked after me during my anaesthetic. Anaesthetics can be started with a tiny tube in your hand or with a mask. We talked about the best way for me.

You can have cream on your hands to stop the tiny tube from feeling too sore. The anaesthetic medicine goes into the tiny tube and works very fast indeed.





The mask smells like felt-tip pens and takes a bit longer to work. You still need a tiny tube in your hand after the mask in case you need more medicines later, but you can't feel anything after the mask.





Nearly time for the operation

I had a bit of time to play before my operation. My nurse asked me to put on a hospital gown. Some children were wearing pyjamas instead.

You might be given some medicine on the ward. This could be to stop you from feeling sore after the operation or to help you feel sleepy before it.



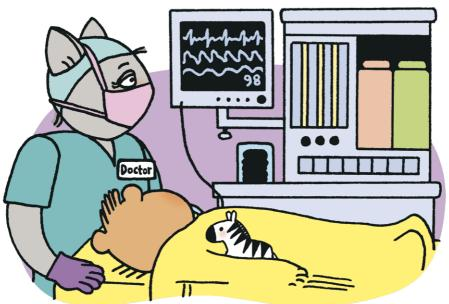


The anaesthetic room

In the anaesthetic room there were machines called **monitors** to help look after me all the time. One of my parents could come with me into the room.

Then when I was asleep my parents waited for me. I knew they weren't far away.





During my operation

I don't remember anything, but my anaesthetist stayed with me all the time. They looked after me and gave me the anaesthetic.




The recovery room

When my operation was finished, the anaesthetist turned off the anaesthetic medicine so I could wake up. A nurse looked after me in the recovery room until my parents could be with me.

I felt a tiny bit sore at first. The nurse gave me some medicine straight away, and soon I felt better.






Feeling hungry

When I started to feel hungry again, the nurse let me have something to eat and drink.

That felt better.

Staying in hospital

I needed to stay in hospital for one night. One of my parents could stay with me.





Time to go home

Everyone at the hospital was very kind, but I was glad when it was time to go home.



Who's who and what's what




Anaesthetist

The doctor who gives you the anaesthetic medicine, and then looks after you until it's time to wake up again.

Nurses

People who look after you when you are having an operation.





Play specialist

Someone in hospital who helps you play and understand what is happening to you. Not all hospitals have play specialists.

Operating department practitioners (ODPs) and theatre nurses

People who help the anaesthetist to look after you while you have your anaesthetic.



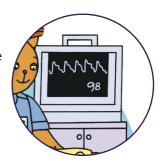


Theatre

A room in a hospital where operations are done. Everything is very clean and the people working there wear clothes like pyjamas and hats to keep their hair tidy.

Monitor

A machine the anaesthetist uses to keep a close eye on you while you have your anaesthetic. It uses some stickers on your chest and a peg on your finger to check how fast your heart is beating and how well you are breathing.





Recovery room or post-anaesthetic care unit (PACU)

The room where children wake up after anaesthetics.

Disclaimer

We try very hard to keep the information in this leaflet accurate and up-to-date, but we cannot guarantee this. We don't expect this general information to cover all the questions you might have or to deal with everything that might be important to you. You should discuss your choices and any worries you have with your medical team, using this leaflet as a guide. This leaflet on its own should not be treated as advice. It cannot be used for any commercial or business purpose.

For full details, please see our website: rcoa.ac.uk/patientinfo/resources#disclaimer

Information for healthcare professionals on printing this leaflet

Please consider the visual impairments of patients when printing or photocopying this leaflet. Photocopies of photocopies are discouraged as these tend to be low quality prints and can be very difficult for patients to read. Please also make sure that you use the latest version of this leaflet, which is available on the RCoA website: rcoa.ac.uk/childrensinfo

Tell us what you think

We welcome suggestions to improve this leaflet.

Please complete this short survey at: surveymonkey.co.uk/r/testpaediatr.

Or by scanning this QR code with your mobile:



If you have any general comments, please email them to: patientinformation@rcoa.ac.uk

Royal College of Anaesthetists

Churchill House, 35 Red Lion Square, London WC1R 4SG 020 7092 1500

rcoa.ac.uk/childrensinfo









Fourth Edition, April 2023

This leaflet will be reviewed within three years of publication.

© 2023 Royal College of Anaesthetists and Association of Paediatric Anaesthetists of Great Britain and Ireland

This leaflet may be copied for the purpose of producing patient information materials. Please quote this original source. If you wish to use part of this leaflet in another publication, suitable acknowledgement must be given and the logos, branding, images and icons removed. For more information, please contact us.

Illustrations by Amanda Lillywhite



How to use this leaflet

Information for parents

We have designed this leaflet for you to read with your child and to help them to prepare for their anaesthetic. It will introduce some of the people they may meet and some of the things which might happen. You can substitute the person or people in the pictures with whoever will go to the hospital with your child as this will vary between families. Explain to your child why you are reading them this story. It is important to find out what the story means to them and see if they have any questions.

It can help to allow your child to play out the story and deal with any worries they may have using a familiar toy. Some children may choose to draw or paint about their feelings.

If your child is over the age of three, we suggest you prepare them during the week before their anaesthetic. For children under three, we suggest you prepare them the day before coming to the hospital. However, please take your own child's understanding into consideration.





